LED CANOPY LIGHT - LEGACYTM (CRUS)





US & Int'l. patents pending.

HOUSING - Low profile, durable die-cast, aluminum construction, providing a reliable weather-tight seal.

LEDS - Features an array of select, mid-power, high brightness, high efficiency LED chips; 5300°K color temperature, 70 CRI (nominal).

DRIVE CURRENT - Choice of Low Wattage (LW) or Super Saver (SS).

OPTICS / DISTRIBUTION - Symmetrical, which directs light through a clear tempered glass lens, to provide a uniform distribution of light to vertical and horizontal surfaces.

OPTICAL UNIT - Features an ultra-slim 7/8" profile die cast housing, with a flat glass lens. Unit is water-resistant, sealed to an IP67 rating. Integral designed heat sink does not trap dirt and grime, ensuring cool running performance over the life of the fixture.

PRESSURE STABILIZING VENT - Luminaire assembly incorporates a pressure stabilizing vent breather to prevent seal fatigue and failure.

HAZARDOUS LOCATION - Designed for lighter than air fuel applications. Product is suitable for Class 1 Division 2 only when properly installed per LSI installation instructions (consult factory).

DRIVER - State-of-the-art driver technology superior energy-efficiency and optimum light output. Driver components are fully encased in potting for moisture resistance. Complies with IEC and FCC standards.

DRIVER HOUSING - Die cast aluminum, wet location rated driver/electrical enclosure is elevated above canopy deck to prevent water entry, provide easy "knock-out" connection of primary wiring and contributes to attaining the lowest operating temperatures available. Seals to optical housing via one-piece molded silicone gasket.

OPERATING TEMPERATURE - -40°C to 50°C (-40°F to +122°F)

ELECTRICAL - Universal voltage power supply, 120-277 VAC, 50/60 HZ input. Drivers feature two-stage surge protection (including separate surge protection built into electronic driver) meets IEEE C62.41.2-2002, Scenario 1, Location Category C.

FINISH - Standard color is white and is finished with LSI's DuraGrip polyester powder coat process. DuraGrip withstands extreme weather changes without cracking or peeling.

INSTALLATION - One person installation. No additional sealant required. Installs in a 12" or 16" deck pan. Deck penetration consists of a 4" hole, simplifying installation and water sealing. Unit is designed to guickly retrofit into existing Scottsdale (4") hole as well as openings for Encore and Encore Top Access and to reconnect wiring for the SC/ECTA without having to relocate the conduit. Retro panels are available for existing Encores (see back page) as well as kits for recessed and 2x2 installations (see separate spec sheets). Support brackets are provided standard, to prevent sagging of deck.

SHIPPING WEIGHT - 27 pounds (single pack), 48 pounds (double pack).

EXPECTED LIFE - Minimum 60,000 to 100,000 hours depending upon the ambient temperature of the installation location. See LSI web site for specific guidance.

WARRANTY - Limited 5-year warranty.

LISTING - UL and ETL listed to UL 1598, UL 8750 and other U.S. and International safety standards. Suitable for wet locations.

PHOTOMETRICS - Applications layouts are available upon request. Contact LSI Petroleum Lighting or petroleum.apps@lsi-industries.com

Consult Factory

Class 1, Division 2 – Standard on SS & LW.

T5 Temperature Classification – The surface temperature of this product will not rise above 100°C., within a 40°C ambient.

Gas Groups A,B,C, and D - Group A: Acetylene / Group B: Hydrogen / Group C: Propane and Ethylene / Group D: Benzene, Butane, Methane & Propane.

This product, or selected versions of this product, meet the standards listed below. Please consult factory for your specific requirements.















© 2013



Project Name Fixture Type Catalog # LSI INDUSTRIES INC.

LED CANOPY LIGHT - LEGACYTM (CRUS)



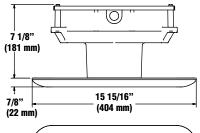
LUMINAIRE ORDERING INFORMATION

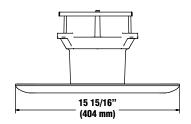
TYPICAL ORDER EXAMPLE: CRUS SC LED SS CW UE WHT

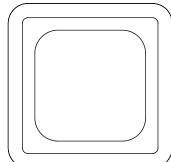
| Prefix | Distribution | Light Source | Drive Current | Color Temperature | Input Voltage | Finish | Options |
|--------|----------------------------|--------------|-----------------------------------|-------------------|---|--|---------|
| CRUS | SC - Standard Symmetric | LED | LW - Low Watt SS - Super Saver | CW - Cool White | UE - Universal Voltage (120-277V) 347 - 347V | WHT - White BRZ - Bronze BLK - Black | None |

| ACCESSORY ORDERING INFORMATION (Acces | ssories are field installed) | | |
|--|------------------------------|--|--------------|
| Description | Order Number | Description | Order Number |
| Retrofit Panels - EC / ECTA / SCF to CRU, for 16" Deck Panel | 525946 | Kit - Hole Plugs and Silicone (enough for 25 retrofits) ¹ | 1320540 |
| Retrofit Panels - ECTA / SCF to CRU, for 12" Deck Panel | 530281 | 1- Consists of (25) 7/8" hole plugs and (1) 10.3 oz tube of RTV | |
| Retrofit 2x2 Cover Panel Blank (no holes) | 357282 | 2- Flange Kit used to mount CRU in double deck applications | |
| Retrofit RIC Cover Panel Blank (no holes) | 354702 | | |

DIMENSIONS







| LIGHT OUTPUT - CRUS | | | | | | | | |
|---------------------|------------------|--------|-------|------------------|--|--|--|--|
| | | Lumens | Watts | LPW | | | | |
| hite | LW - Low Watt | 10,871 | 88 | 124 | | | | |
| Cool W | SS - Super Saver | 13,554 | 114 | 119 | | | | |

| / S i |
|--|
| Industries™ |
| |
| American Innovation Through Technology |