LED GEN3 PARKING GARAGE LIGHT (XPG3)





LIG	LIGHT OUTPUT - XPG3						
		# of LEDS	Lumens Type 5	(Nominal) Type S	Watts		
	350 mA	50	4718	6187	56		
卑	JJU IIIA	68	5814	7512	75		
Cool White	450 mA	50	5743	7606	73		
8		68	7082	9580	98		
ت ا	550 mA	50	6656	8952	90		
l		68	8397	10712	125		
	350 mA	50	4245	5998	56		
# <u>#</u>	JJU IIIA	68	5695	7051	75		
≥	450 mA	50	5137	7313	73		
Neutral White	430 IIIA	68	6919	8584	98		
<u>=</u>	550 mA	50	5950	8456	90		
	JJU IIIA	68	7875	9880	125		

This product, or selected versions of this product, meet the standards listed below. Please consult factory for your specific requirements.

















Not all versions of this product are CE certified.

US patent D603081 & D611188 & 7828456 and US & Int'l. patents pending

SMARTTEC™ ENERGY SAVING FEATURES:

THERMAL CONTROL - Sensors in both the optical unit and driver enclosure reduce drive current when ambient temperatures exceed 50°C. Current is lowered in imperceptible 5% increments every 5 minutes until recommended operating temperature is reached.

OCCUPANCY SENSING (IMS) - Optional internal passive infrared motion sensor activated switching of luminaire light levels. High level light is activated when automobile or passerby enters sensor target zone. High light level is increased to full bright in 1-2 seconds upon detection. Low light level (30% of maximum drive current) is activated when target zone is absent of motion activity for ~ 2 minutes. Upon inactivity, light level is gradually ramped down (10-15 sec.) to low level to allow eyes time to adjust. Two sensor detection optics are available. The wide optic has a coverage range of 40 feet diameter at mounting heights of 8 feet to 12 feet. The narrow optic has a coverage range of 20 feet diameter at a mounting height of 8 feet to 12 feet.

DIMMING (DIM) - Optional 0-10 volt dimming enabled, with controls by others.

BI-LEVEL SWITCHING (BLS) - Optional bi-level switching responds to external line voltage signal from separate controller or sensor (by others), with low light level decreased to 30% maximum drive current.

EXPECTED LIFE - Minimum 60,000 hours to 100,000 hours depending upon the ambient temperature of the installation location. See LSI web site for specific guidance.

LEDS - Two LED array choices; 50 and 68. Each feature high-brightness LEDs in Cool White (5300°K) or Neutral White (4100°K) color temperature, 70 CRI (nominal).

DRIVER CURRENT OPTIONS - Available in 350mA, 450mA or 550mA drive currents.

DISTRIBUTION/PERFORMANCE - Ultra-high efficiency reflectors provide solid performance for typical spacings and heights, exceptional uniformity with vertical illumination and full cutoff. Ideal when maximum spacing is desired without sacrificing desired lumen levels. Meets RP20 recommendations while delivering unique control of distribution to minimize glare. Optional diffused lens available to reduce visibility of diodes.

HOUSING/OPTICAL UNIT - The XPG3 features a slim 7-1/8" profile. Housing is die-formed aluminum with a gasketed clear flat tempered glass lens providing a water-resistant seal. Weather-tight aluminum enclosure contains factory prewired driver to ensure no water entry and to eliminate need to open fixture completely. Optical unit is IP67 rated.

MOUNTING - Not intended for recessed mounting in enclosed ceilings. Standard mounting is rigid 3/4" pendant mount or direct surface mount to 4" (102mm) octagon box (box by others). Pendant and direct mount standard with 48" leads and 8" leads respectively. Direct mount features standard quick mount plate with elongated key hole slots to allow alignment of fixtures.

ELECTRICAL - Universal voltage power supply (120-277 VAC, 50/60 Hz). Two-stage surge protection (including separate surge protection built into electronic driver) meets IEEE C62.41.2-2002, Scenario 1, Location Category C. Emergency LED battery back-up/driver operates 10 LEDs for a minimum of 90 minutes when primary AC power failure occurs.

DRIVER - Proprietary, state-of-the-art SmartTec driver technology designed specifically for LSI LED light sources provides unsurpassed system efficiency. Driver will operate with input of 120V thru 277V (50/60 Hz). LSI components are fully encased in potting material for IP65 moisture resistance. Driver complies with IEC and FCC standards.

OPERATING TEMPERATURE - -40°C to $+50^{\circ}\text{C}$ (-40°F to $+122^{\circ}\text{F}$).

FINISH - Fixtures are finished with LSI's DuraGrip[®] polyester powder coat finishing process. DuraGrip withstands extreme weather changes without cracking or peeling. Guaranteed for five full years. Standard colors are white, black and metallic silver.

WARRANTY - Limited 5-year warranty.

PHOTOMETRICS - Application layouts are available upon request. Contact LSI Applications Group at lighting.apps@lsi-industries.com.

SHIPPING WEIGHT - Standard fixture 21 lbs. (9.5 kg). Fixtures with battery back-up 28 lbs. (13 kg)

LISTING - ETL listed to U.S. and International safety standards. Suitable for wet locations.



Project Name	Fixture Type	01/21/1
·	•	© 2014
Catalog #		LSI INDUSTRIES INC

LED GEN3 PARKING GARAGE LIGHT (XPG3)



LUMINAIRE ORDERING INFORMATION

XPG3P UE **WHT** TYPICAL ORDER EXAMPLE: 5 **LED** 450 **CW** 68

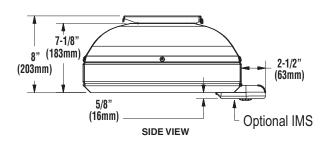
Prefix	Distribution	Light Source	# of LEDs	Drive Current	Color Temperature	Input Voltage	Finish	Optional Controls	Sensor/Options
XPG3D Direct Mount XPG3P Pendant Mount	5 - Type 5 S - Symmetric	LED	50 68	350 - 350mA 450 - 450mA 550 - 550mA	CW - Cool White (5300° K nom.) NW - Neutral White (4100° K nom.)	UE - Universal Electronic (120-277) 347 - 347 volt 480 - 480 volt	WHT - White BLK - Black MSV - Metallic Silver	Virtinet Wireless Network (requires a Ventura controller/Malibu link) (blank) - None VCM - Standard (revenue grade) VCMB - Basic VCMH - Standard (Host) VCMBH - Basic (Host) DIM - 0-10 volt dimming (required for satellite fixtures) Stand-Alone Control (blank) - None DIM - 0-10V Dimming (from external signal) ¹ BLS - Bi-level Switching (from external signal) ¹	Sensor ES ² - External Sensor IMSW - Integral Motion Sensor Wide ³ Options BB - Battery Backup CWBB - Cold Weather BB DFL - Diffused Lens ⁴

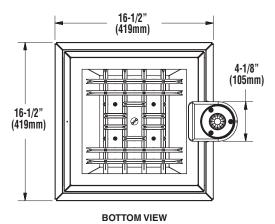
ACCESSORY ORDERING INFORMATION	(Accessorie	s are field installed)	
Description	Order Number	Description	Order Number
Bird Guard	BG	RPSB120 - WL Remote Box with 120V External Photocell	C/F ⁶
Polycarb Sheild	XPG PCS⁵	RPSB208-277 - WL Remote Box with 208-277V External Photocell	C/F ⁶
ROSB120 - WL Remote Box with 120V Occupancy Sensor	C/F ⁶		
ROSB277 - WL Remote Box with 277V Occupancy Sensor	C/F ⁶		

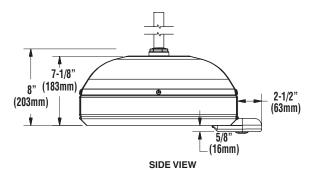
FOOTNOTES:

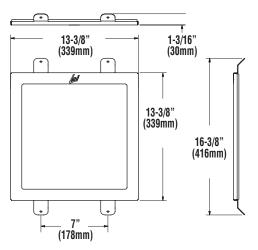
- 1 IMS, DIM and BLS are not compatible.
- 2 Do not specify for satellite units.
- 3 Not compatible with Virtinet wireless systems, DIM or BLS
- 4 Diffused lens reduces light output. Consult factory.
- 5 Polycarb sheild not available with IMS.
- 6 Includes VCM. To be used in conjunction with VCM options in fixture. Consult factory.

DIMENSIONS









POLYCARB SHIELD



Project Name Fixture Type _ Catalog #_

01/21/14 © 2014 LSI INDUSTRIES INC.